

Frequency of Injuries/Illness On The Street (sq52)

File: Street Children




Overview

Type: Discrete Valid cases: 1371
Format: numeric Invalid: 943
Width: 8
Decimals: 0
Range: 1-3
Invalid: 98, 99

DEFINITION

How often did you suffer injuries/illness?

CATEGORIES

Value	Category	Cases	
1	Frequently	126	 9.2%
2	Ocassionally	920	 67.1%
3	Seldom	325	 23.7%
98	No Response	19	
99	Not Applicable	924	

Warning: these figures indicate the number of cases found in the data file. They cannot be interpreted as summary statistics of the population of interest.