

Main source of drinking water ? (g3)

File: Household

Overview

Type: Discrete Valid cases: 14503 (3020461)
Format: numeric Invalid: 8 (1249.6)
Width: 8
Decimals: 0
Range: 1-8

DEFINITION

Household amenities

Questions and instructions









UNIVERSE

All households included in the survey.

LITERAL QUESTION

G.3 What is the main source of drinking water?

CATEGORIES

| Value | Category | Cases | Weighted | |
|---------|---------------------------------|-------|----------|---|
| 1 | Piped into dwelling or compound | 2227 | 421581 |  14.0% |
| 2 | Public outdoor tap or borehole | 3117 | 599022 |  19.8% |
| 3 | Borehole | 2834 | 656863 |  21.7% |
| 4 | Protected well | 994 | 182433 |  6.0% |
| 5 | Unprotected well | 1066 | 206153 |  6.8% |
| 6 | River, lake, pond | 3633 | 825774 |  27.3% |
| 7 | Vendor, truck | 518 | 109300 |  3.6% |
| 8 | Other | 114 | 19334 |  0.6% |
| Sysmiss | 8 | 1250 | | |

Warning: these figures indicate the number of cases found in the data file. They cannot be interpreted as summary statistics of the population of interest.