

Toilet facility (g4)

File: Household

Overview

Type: Discrete Valid cases: 14497 (3018945.6)
Format: numeric Invalid: 14 (2765)
Width: 8
Decimals: 0
Range: 1-7

DEFINITION

Household amenities

Questions and instructions








UNIVERSE

All households included in the survey.

LITERAL QUESTION

G.4 What kind of toilet facility does your household use?

CATEGORIES

Value	Category	Cases	Weighted	
1	None (bush)	3261	688896	 22.8%
2	Flush toilet (WC)	984	183070	 6.1%
3	Pan / Bucket	872	157582	 5.2%
4	Covered pit latrine	2676	584713	 19.4%
5	Uncovered pit latrine	3719	759411	 25.2%
6	KVIP	2835	615818	 20.4%
7	Other	150	29456	 1.0%
Sysmiss	14	2765		

Warning: these figures indicate the number of cases found in the data file. They cannot be interpreted as summary statistics of the population of interest.