

Worked full time (5 full days) or p/t for last 4 wks.? (e4)

File: Individual

Overview

Type: Discrete Valid cases: 53450 (10951782.2)
Format: numeric Invalid: 7225 (1493502)
Width: 8
Decimals: 0
Range: 1-3

Questions and instructions

UNIVERSE

Household members 5 years and older




LITERAL QUESTION

E.4 Has [NAME] been working full time (roughly 5 full days a week) or part time during the past 4 weeks?

POST QUESTION

Part time work means either number of days worked per week is less than 5 or number of hours worked per day is less than 8.

CATEGORIES

Value	Category	Cases	Weighted	
1	Full time	23800	4945824	 45.2%
2	Part time	1272	252228	 2.3%
3	Not currently working	28378	5753731	 52.5%
Sysmiss	7225	1493502		

Warning: these figures indicate the number of cases found in the data file. They cannot be interpreted as summary statistics of the population of interest.