

# REGION (region)








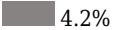


File: Y11A-daily expenses

## Overview

---

Type: Continuous Valid cases: 13121 (13419.9)  
Format: numeric Invalid: 5 (0)  
Width: 8 Minimum: 1  
Decimals: 0 Maximum: 10  
Range: 1-10

### CATEGORIES

Value	Category	Cases	Weighted	
1	Western	1427	1448	 10.8%
2	Central	1561	1601	 11.9%
3	Greater Accra	1644	1625	 12.1%
4	Eastern	1814	1865	 13.9%
5	Volta	1667	1735	 12.9%
6	Ashanti	2147	2208	 16.5%
7	Brong Ahafo	1280	1313	 9.8%
8	Northern	533	567	 4.2%
9	Upper West	242	273	 2.0%
10	Upper East	806	784	 5.8%

Warning: these figures indicate the number of cases found in the data file. They cannot be interpreted as summary statistics of the population of interest.