











REGION (region)

File: Y12A-food expense

Overview

Type: Continuous Valid cases: 78529 (79924.7)
Format: numeric Invalid: 17 (0)
Width: 8 Minimum: 1
Decimals: 0 Maximum: 10
Range: 1-10

CATEGORIES

Value	Category	Cases	Weighted	
1	Western	8218	8338	 10.4%
2	Central	9127	9360	 11.7%
3	Greater Accra	12408	12228	 15.3%
4	Eastern	11160	11368	 14.2%
5	Volta	10808	11209	 14.0%
6	Ashanti	12226	12505	 15.6%
7	Brong Ahafo	7441	7661	 9.6%
8	Northern	2273	2405	 3.0%
9	Upper West	799	895	 1.1%
10	Upper East	4069	3956	 4.9%

Warning: these figures indicate the number of cases found in the data file. They cannot be interpreted as summary statistics of the population of interest.