








13AQ16: WHERE LAST CHILD WAS BORN (lcbwh)

File: Y13A2-fertility history C

Overview

Type: Continuous Valid cases: 1795 (1838.8)
Format: numeric Invalid: 467 (476.5)
Width: 8 Minimum: 1
Decimals: 0 Maximum: 7
Range: 1-7

CATEGORIES

Value	Category	Cases	Weighted	
1	Hospital	418	424	 23.1%
2	Clinic	217	222	 12.1%
3	Maternity Home	132	133	 7.3%
4	Maternal Health Care (MCH)	15	15	 0.8%
5	Home of Attendant	88	90	 4.9%
6	Own home	897	926	 50.3%
7	Other	28	29	 1.6%

Warning: these figures indicate the number of cases found in the data file. They cannot be interpreted as summary statistics of the population of interest.