









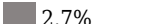

REGION (region)

File: Y13A2-fertility history C

Overview

Type: Continuous Valid cases: 2262 (2315.4)
Format: numeric Invalid: 0 (0)
Width: 8 Minimum: 1
Decimals: 0 Maximum: 10
Range: 1-10

CATEGORIES

Value	Category	Cases	Weighted	
1	Western	266	272	 11.8%
2	Central	262	269	 11.6%
3	Greater Accra	248	244	 10.6%
4	Eastern	299	307	 13.3%
5	Volta	278	290	 12.5%
6	Ashanti	383	392	 16.9%
7	Brong Ahafo	232	236	 10.2%
8	Northern	107	114	 4.9%
9	Upper West	56	63	 2.7%
10	Upper East	131	128	 5.5%

Warning: these figures indicate the number of cases found in the data file. They cannot be interpreted as summary statistics of the population of interest.