

# 00aq16b: month of data entry-round 1 (mo3)













File: Y00A-survey information

## Overview

---

Type: Discrete    Valid cases: 3194  
Format: numeric   Invalid: 0  
Width: 8            Minimum: 1  
Decimals: 0        Maximum: 12  
Range: 1-12

### CATEGORIES

Value	Category	Cases	
1	January	315	 9.9%
2	February	284	 8.9%
3	March	350	 11.0%
4	April	199	 6.2%
5	May	423	 13.2%
6	June	26	 0.8%
7	July	276	 8.6%
8	August	359	 11.2%
9	September	6	 0.2%
10	October	320	 10.0%
11	November	318	 10.0%
12	December	318	 10.0%

Warning: these figures indicate the number of cases found in the data file. They cannot be interpreted as summary statistics of the population of interest.