

Highest grade the member completed (c3)

File: Individual data - CWIQ 2003

Overview

Type: Continuous Valid cases: 127665 (11057873)
Format: numeric Invalid: 82505 (5683653.9)
Width: 2 Minimum: 0
Decimals: 0 Maximum: 51
Range: 0-51

Questions and instructions



















UNIVERSE

All household members

LITERAL QUESTION

What is the highest grade [NAME] completed?

CATEGORIES

Value	Category	Cases	Weighted	
0	None	12573	1052486	 9.5%
1	Pre-school	8308	640474	 5.8%
11	Primary 1	7760	596267	 5.4%
12	Primary 2	7664	594025	 5.4%
13	Primary 3	7774	615936	 5.6%
14	Primary 4	6902	564716	 5.1%
15	Primary 5	6823	558590	 5.1%
16	Primary 6	8251	703596	 6.4%
17	JSS1	5142	434682	 3.9%
18	JSS2	4516	387148	 3.5%
19	JSS3	13776	1253552	 11.3%
20	Middle 1	1320	118665	 1.1%
21	Middle 2	1375	121576	 1.1%
22	Middle 3	1095	94839	 0.9%
23	Middle 4	16931	1560539	 14.1%
24	SSS1	1598	147950	 1.3%
25	SSS2	1317	119579	 1.1%
26	SSS3	4706	481588	 4.4%
27	Secondary 1	119	10054	0.1%
28	Secondary 2	188	18562	0.2%

29	Secondary 3	198	21770	0.2%
30	Secondary 4	133	16619	0.2%
31	Secondary 5	1669	175785	■ 1.6%
32	Lower 6	108	12492	0.1%
33	Upper 6	530	68347	■ 0.6%
41	Vocational/tech/comm/agric sch	3013	312223	■ 2.8%
42	Teacher training	1596	133592	■ 1.2%
43	Nursing	304	28975	0.3%
51	Tertiary	1976	213245	■ 1.9%

Warning: these figures indicate the number of cases found in the data file. They cannot be interpreted as summary statistics of the population of interest.