

Time to nearest supply of drinking water (g10a)

File: Household data - CWIQ 2003

Overview

Type: Continuous Valid cases: 48967 (4089419.9)
Format: numeric Invalid: 36 (3058.1)
Width: 1 Minimum: 1
Decimals: 0 Maximum: 5
Range: 1-5

Questions and instructions

UNIVERSE

All household included in the survey.






LITERAL QUESTION

How long in minutes does it take from here to reach the nearest ...?

SOURCE OF INFORMATION

Head of household or Household member

CATEGORIES

Value	Category	Cases	Weighted	
1	0-14 Minutes	40496	3486301	 85.3%
2	15-29 Minutes	4849	360568	 8.8%
3	30-44 Minutes	2067	146623	 3.6%
4	45-59 Minutes	518	33325	 0.8%
5	60+ Minutes	1037	62602	 1.5%

Warning: these figures indicate the number of cases found in the data file. They cannot be interpreted as summary statistics of the population of interest.