

Time to nearest public transportation (g10c)

File: Household data - CWIQ 2003

Overview

Type: Continuous Valid cases: 48918 (4085630)
Format: numeric Invalid: 85 (6848)
Width: 1 Minimum: 1
Decimals: 0 Maximum: 5
Range: 1-5

Questions and instructions

UNIVERSE

All household included in the survey.


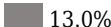



LITERAL QUESTION

How long in minutes does it take from here to reach the nearest ...?

SOURCE OF INFORMATION

Head of household or Household member

CATEGORIES

Value	Category	Cases	Weighted	
1	0-14 Minutes	32072	2856507	 69.9%
2	15-29 Minutes	5987	530205	 13.0%
3	30-44 Minutes	3779	268249	 6.6%
4	45-59 Minutes	1879	122870	 3.0%
5	60+ Minutes	5201	307798	 7.5%

Warning: these figures indicate the number of cases found in the data file. They cannot be interpreted as summary statistics of the population of interest.