

# School attendance status (hv129)








File: PERSON

## Overview

---

Type: Continuous Valid cases: 12065 (11590731971)  
Format: numeric Invalid: 14536 (13848988770)  
Width: 1 Minimum: 0  
Decimals: 0 Maximum: 5  
Range: 0-8 Mean: 1.9 (2)  
Invalid: 9 Standard deviation: 1.7 (1.7)

### CATEGORIES

Value	Category	Cases	Weighted	
0	Never attended	3659	3.151153169e+09	 27.2%
1	Entered school	651	605853685	 5.2%
2	Advanced	5381	5.429063814e+09	 46.8%
3	Repeating	154	120008584	 1.0%
4	Dropout	231	240187105	 2.1%
5	Left school 2+ years ago	1989	2044465614	 17.6%
8	DK	0	0	 0.0%
9	9	140	129414560	

Warning: these figures indicate the number of cases found in the data file. They cannot be interpreted as summary statistics of the population of interest.

## Imputation and Derivation

---

IMPUTATION

School attendance status